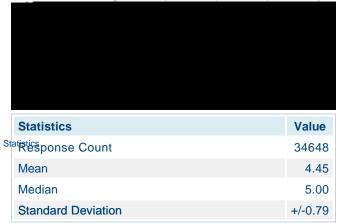



CES University Roll-up Report - 201609

UVic Course Experience Survey - Fall 2016 Project Audience 70833



1. The instructor was prepared for course sessions 2. The instructor's explanations of concepts were

clear



Statistics	Value
Response Count	34579
Mean	4.12
Median	4.00
Standard Deviation	+/-0.99

3. The instructor motivated you to learn in this course

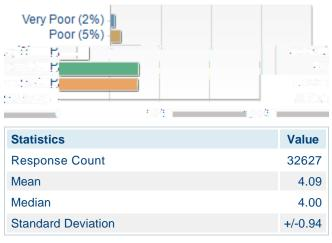
Statistics	Value
Statistics Regonse Count	Value 34548
Response Count	34548

University Roll-up Report - 201609


Statistics	Value
Response Count	34462
Mean	4.23
Median	4.00

II Course Design - Students' Ratings on the Following Statements:

1. The course structure, goals and requirements were clear




3. The assigned work helped your understanding of 4. The course provided opportunities for you to become engaged with the course material, for



Statistics	Value
Response Count	32491
Mean	4.08
Median	4.00
Standard Deviation	+/-0.98

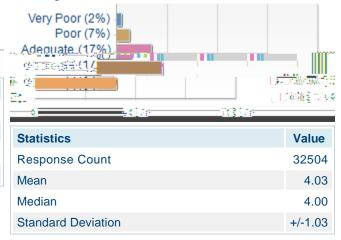
5. The methods of assessment used to evaluate your learning in the course were fair

2. The materials provided for learning the course content (e.g. handouts, posted material, lab manuals) were clear



Statistics	Value
Response Count	32559
Mean	4.06
Median	4.00
Standard Deviation	+/-0.96

4. The course provided opportunities for you to become engaged with the course material, for example through class discussions, group work, student presentations, on-line chat, or experiential learning



6. The course provided relevant skills and information (e.g. to other courses, your future career, or other contexts)



		/			
Statistics				Value	•
Response Count	t			3248	1
Mean				4.14	4

Copyright University of Victoria

University Roll-up Report - 201609

Less th	an 1 (2363) -						
					(1997) 1997 - 1997		
					S. Beinings		
	146464	A READE	146464	1.66666	1. 8 63.656.6	- Real	

As a result of my experience in this course, my interest in the material:

Decreased (4018)		 	
	in the second		
	100 Sec. = 50		
Nation		211	<u> </u>

My Instructor gave time in class to complete this survey.

Does not <u>apply.(online.co</u> w	Yes (48%) – No (43%) – se. field course, etc.).(9%) –	
<u>i i i</u>		
55%	155.06	E -